# Millermatic<sup>®</sup> 255 Auto

MIG Power Source,
Wire Feeder and Gun Package



# Quick Specs

### **Applications**

Auto repair Heavy truck/trailer repair


#### **Processes**

MIG (GMAW) Pulsed MIG (GMAW-P) Flux-cored (FCAW) **Input Power** Auto-Line™ 208—240 V, single-phase **Rated Output** 230 A at 25.5 V, 60% duty cycle

Amperage Range 20-350 A

Net Weight Machine only: 84 lb. (38 kg)

Machine with running gear: 148 lb. (67 kg)





Welder is warranted for three years, parts and labor. Gun warranted for 90 days, parts only.



#### Miller Electric Mfg. LLC

An ITW Welding Company 1635 West Spencer Street P.O. Box 1079 Appleton, WI 54912-1079 USA

#### **Equipment Sales US and Canada**

Phone: 866-931-9730 FAX: 800-637-2315

International Phone: 920-735-4554 International FAX: 920-735-4125



Heavy-duty aluminum two-drive-roll system





## Millermatic 255 Auto Features and Benefits

## **Easy to Use**



Pulsed MIG 50 Pulsed MIG setup screen Arc length MIG Use C10 Gas Mild Steel

Connection screen for MIG process using C10 gas

#### Easy-to-understand interface with 7-inch color LCD display

ensures proper machine setup and parameter selection, reducing setup time and increasing weld time.

90 Ar | 10 CO2

- · Quick-access backlit Auto-Set and Pulse buttons above the LCD display illuminate when active.
- Soft-key buttons below the display change function depending on which screen is displayed. Makes setup or change quick, easy and intuitive.
- · Large text for easier readability.
- · Intuitive connection setup images.
- Full troubleshooting descriptions versus help errors and look up codes.

Auto-Set™ Elite offers predefined weld settings to increase ease of use and ensure that the job is done right for operators of all skill levels.



- · Available for MIG and pulsed MIG processes
- with the ability to fine-tune your settings.
- · Set weld parameters by selecting wire and gas type, wire diameter and material thickness.

Program mode allows easy save and recall of favorite weld settings.

- · Deliver more productivity by eliminating the need to manually set the parameters.
- · Deliver consistent quality by welders of all skill levels by using prequalified weld settings.
- · Minimize supervisor need to intervene.



## Versatility

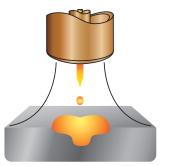


Weld capability (short circuit, pulsed) and parameters capable of handling mixed materials (steel, silicon bronze, aluminum) to meet the repair needs in today's vehicles.



For versatility and reliability Auto-Line™ allows for any single-phase input voltage hookup (208-240 V) with no manual linking, providing convenience in any job setting. Ideal solution for dirty or unreliable power. Pulsed MIG welding delivers higher quality welds for ALL welders.

- · Lower heat input for less distortion on thin materials and better puddle control on out-of-position welds.
- · Less spatter minimizes post weld grinding and rework allowing more welding time.
- · Perform welding applications that couldn't be done in the past.
- Ideal for MIG welding aluminum and stainless steel.





## Millermatic® 255 Auto Features and Benefits

## **EZ-Latch™ Dual Cylinder Running Gear Cart**



Technicians no longer need to lift machine AND running gear to transport between shops. Latches secure machine to running gear. Simply loosen the latch retaining knob and rotate latches to disengage machine from running gear for easy portability. Cylinder rack features bottle forward technology for increased stability. A built-in storage compartment stores unused guns, consumables, etc. to ensure items are not misplaced. The elevated gun and cable rack keeps cables off the floor and tangle free.



## Millermatic<sup>®</sup> 255 Auto Package



#### Comes complete with:

- Power source with 10 ft. (3 m) industrial power cord
- 10 ft. (3 m) work cable with clamp and 50 mm Dinse-style connector
- 15 ft. (4.5 m) 250-amp MDX™-250 MIG gun for steel wire
- 10 ft. (3 m) 100-amp MDX<sup>™</sup>-100 MIG gun for silicon bronze wire
- 12 ft. (3.7 m) 200-amp Bernard® BTB™ Gun 200 A for aluminum wire
- Flow gauge regulators and gas hoses for argon and argon/CO₂ mix
- .024 in. (0.6 mm) V-groove drive rolls for steel wire
- .030/.035 in. (0.8/0.9 mm) reversible V-groove drive rolls for steel and silicon bronze wire
- .035/.047 in. (0.9/1.2 mm) reversible U-groove drive rolls for aluminum wire
- MDX gun consumables for .024 in. (0.6 mm) wire
- MDX gun consumables for .030 in. (0.8 mm) wire
- MDX gun consumables for .035 in. (0.9 mm) wire
- BTB gun Centerfire™ consumables for .047 in.
   (1.2 mm) wire
- 8 in./10 lb. spool of .030 in. steel wire
- 8 in./5 lb. spool of .035 in. silicon bronze wire
- 8 in./5 lb. spool of .047 in. 5554 aluminum wire
- Material thickness gauge
- EZ-Latch™ dual cylinder running gear cart with elevated gun and cable rack
- Chains to secure gas cylinder
- Protective cover (not shown)
- Millermatic setup guide (not shown)



# **Specifications** (Subject to change without notice.)





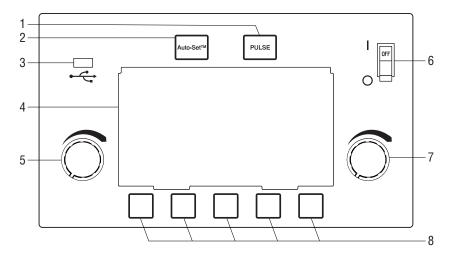


Welding Amperage Range	Rated Output	Amps Inpu Rated Out 208 V 240	put, 50/6		Wire Feed Speed	Wire Type and Diameter	Max. Open-Circuit Voltage	Dimensions	Net Weight
20-350 A	230 A at 25.5 V, 60% duty cycle	44.0 39.	.5 9.5	7.2	50–800 ipm (1.3–20.3 m/min.)	Solid/stainless steel: .023045 in. (0.6-1.2 mm) Flux-cored: .030045 in. (0.8-1.2 mm) Aluminum: .035047 in. (0.9-1.2 mm)	87 VDC	Machine only H: 19.24 in. (489 mm) W: 13.75 in. (349 mm) D: 26.25 in. (667 mm)  Machine with running gear H: 32 in. (813 mm) W: 13.75 in. (349 mm) D: 45 in. (1,143 mm)	Machine only 84 lb. (38 kg) Machine with running gear 148 lb. (67 kg)

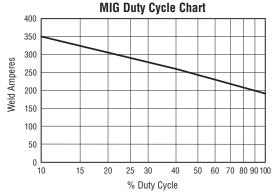


Certified by Canadian Standards Association to both the Canadian and U.S. Standards.

# **Control Panel**



# **Performance Data**



- 1. Pulse Button
- 2. Auto-Set Button
- 3. USB Port
- 4. Color LCD Display
- 5. Left Adjustment Knob (Adjusts voltage, arc length or parameter values depending on mode.)
- 6. Power Switch
- 7. Right Adjustment Knob (Adjusts wire feed speed or parameter values depending on mode.)
- 8. Soft Keys (Multiple functions depending on screen displayed.)

Distributed by:

